# RESIDENTIAL IMPROVEMENT GUIDELINES AND SITE RESTRICTIONS FOR HASKINS STATION

AS OF NOVEMBER 20, 2024

# **TABLE OF CONTENTS**

1	INTRODUCTION					
	1.1	Basis for Guidelines	1			
	1.2	Definitions	1			
	1.3	Contents of Guidelines	1			
	1.4	Architectural Review Committee or Representative	2			
	1.5	ARC Contact Information	2			
	1.6	Effect of Covenants	2			
	1.7	Effect of Governmental and Other Regulations	2			
	1.8	Interference with Utilities	2			
	1.9	Goal of Guidelines	3			
2	PROC	PROCEDURES FOR ARC APPROVAL				
	2.1	General	2			
	2.2	Drawings or Plans	2			
	2.3	Submission of Drawings and Plans				
	2.4	Action by ARC				
	2.5	Revisions and Additions to Approved Plans				
	2.6	Completion of Work				
	2.7	Inspection of Work				
	2.8	Notice of Non-Compliance	e			
	2.9	Correction of Non-Compliance	t			
	2.10	Amendment				
	2.11	Questions				
3	SPECIFIC TYPES OF IMPROVEMENTS / SITE RESTRICTIONS					
	3.1	General	8			
	3.2	Accessory Buildings	8			
	3.3	Additions and Expansions	9			
	3.4	Address Numbers	9			
	3.5	Air Conditioning Equipment	10			
	3.6	Antennae/Satellite Dishes	10			
	3.7	Awnings	11			
	3.8	Barbecue/Gas Grills	11			
	3.9	Basketball Backboards				
	3.10	Birdbaths	12			
	3.11	Birdhouses and Bird Feeders				
	3.12	Clothes Lines and Hangers	12			

3.13	Decks	12
3.14	Dog Houses	13
3.15	Dog Runs	13
3.16	Doors	13
3.17	Fences	14
3.18	Fire Pits	14
3.19	Flags/Flagpoles	14
3.20	Gardens – Flower or Vegetable	14
3.21	Gazebos	15
3.22	Greenhouses	15
3.23	Hot Tubs and Jacuzzis	15
3.24	Landscaping	15
3.25	Lights and Lighting	16
3.26	Ornaments/Art - Landscape/Yard	17
3.27	Painting	17
3.28	Patios	18
3.29	Pipes	19
3.30	Play Structures and Sports Equipment	19
3.31	Playhouses	19
3.32	Ponds and Water Features	19
3.33	Pools	20
3.34	Radon Mitigation Systems	20
3.35	Roofing Materials	20
3.36	Rooftop Equipment	20
3.37	Seasonal Decorations	21
3.38	Security Devices	21
3.39	Siding	21
3.40	Signs	21
3.41	Solar Energy Devices	22
3.42	Statues or Fountains	22
3.43	Windows	22
3.44	Trash Bin Screens	22

#### 1 <u>INTRODUCTION</u>

#### 1.1 Basis for Guidelines

These Residential Improvement Guidelines and Site Restrictions for Haskins Station (the "Guidelines") are intended to assist Owners living in the Haskins Station community (the "Community") in implementing Improvements to their Lots. The Declaration of Covenants, Conditions and Restrictions of Haskins Station, recorded on October 25, 2019, at Reception Number 2019101739, in the real property records of Jefferson County, Colorado (the "Covenants") require prior approval from the Architectural Review Committee (the "ARC") before the construction, erection, placement, alteration, planting, application, installation or modification of any Improvement upon any Lot shall be made. In order to assist Owners, the ARC hereby establishes, with the approval of the Board of Directors (the "Board") of Haskins Station Metropolitan District (the "District"), certain pre-approved designs for several types of Improvements and exempts certain Improvements from the requirement for approval. This booklet also contains the guidelines established by the ARC, with the approval of the Board, with respect to property subject to the Covenants.

The Community is or will be comprised of several different home types. Some Lots in the Community are or will be improved with detached single family homes, which have or will have front, rear, and side yard areas, and which have or will have front loaded garages (each a "Traditional SF Lot"). Other Lots in the Community are or will be improved with detached single family homes, which have or will have side yard areas, and alley loaded garages in the rear, rooftop terraces, and little or no rear yard areas (each a "Cityscape Lot"). Also, there are or will be Lots within the Community developed with attached duplexes, which will also be serviced by alley-loaded garages, but which do not have side yard areas (each a "Duplex Lot"). Because of the differing size, yard area and character between the Traditional SF Lots, the Cityscape Lots, and the Duplex Lots, there may be different guidelines or standards for each, and the same will be specifically set forth in these Guidelines. Unless otherwise stated or differentiated, the following Guidelines shall apply to all Traditional SF Lots, Cityscape Lots, and Duplex Lots, and any references to a Lot or Lots shall include all of the same.

#### 1.2 Definitions

All capitalized words and phrases used in these Guidelines shall have the meaning provided in the Covenants unless otherwise defined herein.

#### 1.3 Contents of Guidelines

In addition to the introductory material, these Guidelines contain (A) a summary of procedures for obtaining approval from the ARC (see Section 2); and (B) a listing of specific types of improvements that Owners might wish to make with specific information as to each of these types of improvements (see Section 3).

# 1.4 Architectural Review Committee or Representative

The ARC consists of persons, representatives or a committee appointed to review requests for approval of architectural or site changes.

#### 1.5 ARC Contact Information

The contact information of the ARC, persons, committee or representative authorized to administer the architectural review process is:

COMPANY NAME	PHONE	E-MAIL
Susie Ellis Community Preservation Specialists, Inc.	(303) 422-4473	ccompliance@comcast.net

#### 1.6 Effect of Covenants

The Covenants govern the Property within the Community. Each Owner should review and become familiar with the Covenants. Nothing in these Guidelines supersedes or alters the provisions or requirements of the Covenants and, if there is any conflict or inconsistency, the Covenants will control.

## 1.7 Effect of Governmental and Other Regulations

Use of Lots within the Community and any Improvements must comply with any applicable building codes and other governmental requirements and regulations. Owners are encouraged to contact the City of Arvada for further information and requirements for Improvements they wish to make.

APPROVAL BY THE ARC <u>DOES NOT</u> CONSTITUTE ASSURANCE THAT IMPROVEMENTS COMPLY WITH APPLICABLE GOVERNMENTAL REQUIREMENTS OR REGULATIONS OR THAT A PERMIT OR APPROVALS ARE NOT ALSO REQUIRED FROM APPLICABLE GOVERNMENTAL BODIES.

#### 1.8 Interference with Utilities

In making Improvements to Lots, Owners are responsible for locating all water, sewer, gas, electrical, cable television, or other utility lines or easements. Owners should not construct any Improvements over such easements without the consent of the utility involved, and Owners will be responsible for any damage to any utility lines. All underground utility lines and easements can be located by contacting:

Utility Notification Center of Colorado 1-800-922-1987

#### 1.9 Goal of Guidelines

Compliance with these Guidelines and the provisions of the Covenants will help preserve the inherent architectural and aesthetic quality of the Community. It is the responsibility of the ARC to ensure that all proposed Improvements meet or exceed the requirements of these Guidelines and to promote the highest quality design for the neighborhood. It is important that Improvements to Lots be made in harmony with and not detrimental to the rest of the Community. A spirit of cooperation with the ARC and neighbors will go far in creating an optimum environment, which will benefit all Owners. By following these Guidelines and obtaining prior written approval for Improvements to Lots from the ARC, Owners will be protecting their financial investment and will help insure that Improvements to Lots are compatible with standards established for the Community. If a question ever arises as to the correct interpretation of any terms, phrases or language contained in these Guidelines, the ARC's interpretation shall be final and binding.

Remainder of page intentionally left blank.

#### 2 PROCEDURES FOR ARC APPROVAL

#### 2.1 General

As indicated in Section 3 of these Guidelines, there are some cases in which advance written approval of the ARC is not required if the Guidelines with respect to that specific type of Improvement are followed. In some cases, as indicated in Section 3, a specific type of Improvement is not permitted under any circumstances. In all other cases, including Improvements not included in Section 3, advance, or prior written approval by the ARC is required before an Improvement to any Lot is commenced.

# 2.2 Drawings or Plans

Owners are required to submit to the ARC a completed Architectural Review Request Form ("ARR"), which forms are available from the person or entity listed in Section 1.5. Complete plans and specifications for a proposed Improvement may be submitted via email to the ARC. If Owners are not submitting the ARR electronically, then two (2) copies of complete plans and specifications must be submitted. The ARR and all plans and specifications must be submitted prior to commencement of work on any Improvement to any Lot. The submitted plans and specifications must show exterior design, height, materials, color, location of the structure or addition to the structure, plotted horizontally and vertically, location and size of driveways, general plan of landscaping, fencing, walls, windbreaks and grading plan, as well as such other materials and information as may be required. In most cases, the materials to be submitted will not have to be professionally prepared by an architect, a landscape architect, or draftsman, and a simple drawing with dimensions and description will be sufficient. In the case of major improvements, such as room additions, structural changes or accessory building construction, detailed plans and specifications, prepared by a licensed architect, may be required. Whether done by the Owner, or professionally, the following guidelines should be followed in preparing drawings or plans:

- **A.** The drawing or plan should be done to scale and shall depict the property lines of your Lot and the outside boundary lines of the home as located on the Lot. If you have a copy of an improvement survey of your Lot obtained when you purchased it, this survey would be an excellent base from which to start.
- **B.** Existing Improvements, in addition to your home, should be shown on the drawing or plan and identified or labeled. Such existing Improvements include driveways, walks, decks, trees, shrubs, fences, etc. The proposed Improvements should be shown on the plan and labeled. Either on the plan or on an attachment, there should be a brief description of the proposed Improvement, including the materials to be used and the colors. For example: Redwood deck, 10 feet by 12 feet with 2"x4" decking and natural stain.
- C. The plan or drawing and other materials should include the name of the Owner, the address of the home, the lot, block and filing number of the Lot, and the e-mail address and telephone number where the Owner can be reached.
- **D.** The proposed Improvements must take into consideration the easements, building

location restrictions and sight distance limitations at intersections.

- **E.** Owners should be aware that many Improvements require a permit from the City of Arvada or other governmental entity. The ARC reserves the right to require a copy of such permit as a condition of its approval.
- **F.** In some instances, elevation drawings of the proposed Improvement will be required. The elevation drawings should indicate materials.
- **G.** Photographs of existing conditions and of proposed materials and colors are encouraged to be included, and are helpful to convey the intended design, but should not be used solely to describe the proposed changes.

# 2.3 Submission of Drawings and Plans

The drawing or plans (minimum acceptable size 8.5" x 11") must be submitted to the ARC along with a completed ARR. Color photographs, brochures, paint swatches, etc. will help expedite the approval process. Specific dimensions and locations are required.

Any costs incurred by the ARC for review of submittals shall be borne by the Owner and shall be payable prior to final approval.

Any reasonable engineering consultant fees or other fees incurred by the ARC in reviewing any submission will be assessed to the Owner requesting approval of the submission.

Hard copies of the submitted drawings or plans along with the completed ARR will not be returned to the Owner.

#### 2.4 Action by ARC

The ARC will meet as required to review plans submitted for approval. The ARC may require submission of additional information or material, and the request will be deemed denied until all required information and materials have been submitted. The ARC will act upon all requests in writing within 45 days after the complete submission of plans, specifications, and other materials and information as requested by the ARC. If the ARC fails to review and approve in writing (which may be with conditions and/or requirements) or disapprove, a request for architectural approval within 45 days after the complete submission of the plans, specifications, materials and other information with respect thereto, such request is deemed denied by the ARC.

# 2.5 Revisions and Additions to Approved Plans

Any revisions and/or additions to approved plans made by the Owner or as required by any governmental agency, must be re-submitted for approval by the ARC. The revised plans must follow the requirements as outlined above.

# 2.6 Completion of Work

After approval (which may be with conditions and/or requirements) of any proposed Improvement by the ARC, the proposed Improvement shall be completed and constructed as promptly and diligently as possible, and in complete conformity with all conditions and requirements of the approval. Failure to complete the proposed Improvement within one year from the date of the approval (the "Completion Deadline"), or to complete the Improvement in complete conformance with the conditions and requirements of the approval, shall constitute noncompliance; provided, however, that the ARC may grant extensions of time to individual Owners for completion of any proposed Improvements, either (a) at the time of initial approval of such Improvements, or (b) upon the request of any Owner, provided such request is delivered to the ARC in writing and the Owner is diligently prosecuting completion of the subject Improvements or other good cause exists at the time such request is made. Upon completion of an Improvement, the applicant for approval shall have a written "Notice of Completion" to the ARC. Until the date of such Notice of Completion, the ARC shall not be deemed to have notice of completion of any Improvement on which approval has been sought and granted.

# 2.7 Inspection of Work

The ARC, or its duly authorized representative or committee, shall have the right to inspect any Improvement at any time, including prior to or after completion, in order to determine whether or not the proposed Improvement is being completed or has been completed in compliance with the approval granted pursuant to this Section.

#### 2.8 Notice of Non-Compliance

If, as a result of inspections or otherwise, it is determined that any Improvement has been done without obtaining all required approvals (which may be with conditions and/or requirements), or was not done in substantial compliance with the approval that was granted, or has not been completed by the Completion Deadline, subject to any extensions of time granted pursuant to Section 2.6 hereof, the ARC shall then notify the applicant in writing of the non-compliance (the "Notice of Non-Compliance"). The Notice of Non-Compliance shall specify the particulars of the non-compliance.

#### 2.9 Correction of Non-Compliance

If it has been determined that a non-compliance exists, the Owner responsible for such non-compliance shall remedy or remove the same within such time frame as set forth in the Notice of Non-Compliance. If such Owner does not comply with the ruling within such period, the ARC may, at its option, record a notice of non-compliance against the Lot on which the non-compliance exists, may impose fines, penalties and interest, may remove the non-complying Improvement, or may otherwise remedy the non-compliance, and the Owner responsible for such non-compliance shall reimburse the ARC, upon demand, for all costs and expenses, as well as anticipated costs and expenses, with respect thereto.

#### 2.10 Amendment

These Guidelines may at any time, from time to time, be added to, deleted from, repealed, amended, and modified, reenacted, or otherwise changed by the Board, as changing conditions and/or priorities dictate.

# 2.11 Questions

If you have any questions about the foregoing procedures, feel free to call the ARC at the phone number and address listed in the Section 1.5 of these Guidelines.

Remainder of page intentionally left blank.

# 3 SPECIFIC TYPES OF IMPROVEMENTS / SITE RESTRICTIONS

#### 3.1 General

The following is a listing, in alphabetical order, of a wide variety of specific types of Improvements which Owners typically consider installing, with pertinent information as to each. Unless otherwise specifically stated, drawings or plans for a proposed Improvement must be submitted to the ARC and written approval of the ARC obtained before the Improvements are made. In some cases, where it is specifically so noted, an Owner may proceed with the Improvements without advance approval if the Owner follows the stated guideline. In some cases, where specifically stated, some types of Improvements are prohibited. ARC review and approval is required on any external items not be listed below.

#### 3.1.1 Variances

Approval of any proposed plans by the granting of a variance from compliance with any of the provisions of these Guidelines is at the sole discretion of the ARC when circumstances such as topography, natural obstructions, hardship, aesthetic or environmental considerations may require.

#### 3.1.2 Waivers; No Precedent

The approval or consent of the ARC to any application for approval shall not be deemed to constitute a waiver of any right to withhold or deny approval or consent as to any application or other matters whatsoever, as to which approval or consent may subsequently or additionally be required. Nor shall any such approval or consent be deemed to constitute a precedent in any other matter.

#### 3.1.3 Liability

The ARC and the members thereof shall not be liable in damages to any person submitting requests for approval or to any approval, or failure to approve or disapprove in regard to any matter within its jurisdiction. The ARC shall not bear any responsibility for ensuring structural integrity or soundness of approved construction or modifications, or for ensuring compliance with building codes and other governmental requirements. The ARC will not make any investigation into title, ownership, easements, rights-of-way, or other rights appurtenant to property with respect to architectural requests and shall not be liable for any disputes relating to the same.

#### 3.2 Accessory Buildings

Due to the size of the Cityscape Lots and the Duplex Lots, accessory buildings, including but not limited to storage sheds, are not permitted on such Lots. Approval is required for any accessory building on a Traditional SF Lot. Approval will be based upon, but not limited to, the following criteria:

**A.** No more than one accessory building shall be permitted on any Traditional

SF Lot.

- **B.** Accessory buildings are not permitted in the front yards.
- C. Storage sheds and accessory buildings must be aesthetically compatible and consistent with the style and character of the home and other homes in the same general area of the Community. Storage sheds and/or any accessory buildings shall not be more than 200 square feet and no taller than 15 feet high at the peak measured from the lowest point of finished grade adjacent to the structure. The roof pitch must be complementary to the existing roof on the home, unless otherwise approved by the ARC. Such storage sheds and/or accessory buildings must be permanent in nature.
- **D.** Exterior materials must match those on the home, unless otherwise approved by the ARC.
- **E.** Accessory buildings are to be screened, to the extent possible, from public streets and sidewalks, either by screening, landscaping, location or other techniques deemed sufficient by the ARC.
- **F.** The ARC, in reviewing and approving or denying an application for approval of a storage shed or accessory building, shall take into consideration Lot size, square footage of the home, the existing grading, fence locations, landscape screenings, etc.
- **G.** Any utilities serving the storage shed or accessory building shall be underground.
- **H.** A playhouse, play structure or gazebo shall not be considered an accessory building.

#### 3.3 Additions and Expansions

Due to the size of the Cityscape Lots and the Duplex Lots, additions and expansions of the existing homes constructed on such Lots are not permitted.

For additions or expansions of homes constructed on Traditional SF Lots, approval is required. Additions or expansions must be constructed of wood, masonite, glass, brick, stone, or other material as used in construction of the exterior of the home on the Traditional SF Lot. The design must be the same or generally recognized as a complementary architectural style and meet all design guidelines as may be applicable. Colors must be the same as that of the home on the Traditional SF Lot.

# 3.4 Address Numbers

Approval is required to replace, alter or relocate existing address numbers, unless the address numbers are replaced using the same style, color and type of number currently on the home on the Lot.

# 3.5 Air Conditioning Equipment

Approval is required for all air conditioning equipment, including evaporative coolers (swamp coolers) and attic ventilators, installed after the initial construction.

Approval is not required for replacement of existing air conditioning equipment with like equipment located in the same location as the equipment being replaced.

No heating, air conditioning, air movement (e.g. swamp coolers) or refrigeration equipment shall be placed or installed on rooftops, or extended from windows. Ground mounted equipment must be installed in a manner so as to minimize visibility from the street and minimize any noise to adjacent Lot Owners.

#### 3.6 Antennae/Satellite Dishes

#### 3.6.1 General Provisions

"Permitted Antennas" are defined as (a) an antenna which is less than one meter in diameter and is used to receive direct broadcast satellite service, including direct-to-home satellite services, or is used to receive or transmit fixed wireless signals via satellite; (b) an antenna which is less than one meter in diameter and is used to receive video programming services via multipoint distribution services, including multichannel multipoint distribution services, instruction television fixed services, and local multipoint distribution services or is used to receive or transmit fixed wireless signals other than via satellite; (c) an antenna which is designed to receive broadcast television broadcast signals; or (d) other antennas which are expressly permitted under applicable federal statutes or regulations. In the event a Permitted Antenna is no longer expressly permitted under applicable federal statutes or regulations, such antenna will no longer be a Permitted Antenna for purposes of this Section. Installation of Permitted Antennas shall not require the approval of the ARC.

- **A.** All Permitted Antennas shall be installed with emphasis on being as unobtrusive as possible to the Community. To the extent that reception is not substantially degraded or costs unreasonably increased, all Permitted Antennas shall be screened from view from any street and nearby Lots to the maximum extent possible, and placement shall be made in the following order of preference:
  - (1) Inside of the home on the Lot, not visible from the street
  - (2) Rear yard or side yard (if applicable), behind and below the fence line
  - (3) Rear yard or side yard (if applicable) mounted on the house, in the least visible location below the roofline
  - (3) Side yard (if applicable) screened by and integrated into the

landscaping

- (4) Back rooftop
- (5) Front yard area, screened by and integrated into landscaping to the maximum extent possible
- **B.** If more than one location on the Lot allows for adequate reception without imposing unreasonable expense or delay, the order of preference described above shall be used, and the least visible site shall be selected.
- C. Permitted Antennas shall not encroach upon common areas or any other Owner's Lot.
- **D.** Permitted Antennas shall not be installed on fences or railings.

#### 3.6.2 Installation of Antennae/Satellite Dishes

- **A.** All installations must comply with all applicable building codes and other governmental regulations, and must be secured so they do not jeopardize the safety of residents or cause damage to adjacent properties. Any installation must strictly comply with FCC guidelines.
- **B.** All Permitted Antennas shall be no larger, nor installed more visibly, than is necessary for reception of an acceptable signal.
- C. Owners are responsible for all costs associated with the Permitted Antenna, including but not limited to costs to install, replace, repair, maintain, relocate, or remove the Permitted Antenna.
- **D.** All cabling must be run internally when feasible, must be securely attached, and must be as inconspicuous as possible. Permitted Antennas, masts and any visible wiring may be required to be painted to match the color of the structure to which they are attached. The Owner should check with the installer/vendor for the appropriate type of paint.
- **E.** All other antennas, not addressed above, are prohibited.

#### 3.7 Awnings

Approval is required. Awnings should be an integral part of the house or patio design. The color shall be complementary to the exterior of the house. For cloth awnings, a swatch of material to be used must be provided with the ARR.

#### 3.8 Barbecue/Gas Grills

Approval is not required. All barbecue grills, smokers, etc. must be stored in a rear or side yard or within an enclosed structure, not visible from the front of the home, when not in use.

#### 3.9 Basketball Backboards

Due to the size of the Cityscape Lots and the Duplex Lots, basketball backboards, whether permanent or temporary, are not permitted on such Lots.

For Traditional SF Lots, a portable basketball hoop may be placed in a side or rear yard or on the driveway, without prior approval, and may be left out in a side or rear yard when not in use only if the backboard, hoop, and net are in good repair. Portable basketball backboards that are not in good repair, including the hoop and net, and those placed in the driveway, must be stored out of sight when not in use and may not be left out for more than 24 hours.

#### 3.10 Birdbaths

Due to the size of the Cityscape Lots and the Duplex Lots, birdbaths are not permitted on such Lots.

For Traditional SF Lots, one birdbath, no more than 48 inches in height, measured from the ground, may be placed in a side or rear yard, without prior approval.

#### 3.11 Birdhouses and Bird Feeders

Due to the size of the Cityscape Lots and the Duplex Lots, birdhouses and bird feeders are not permitted on such Lots.

For Traditional SF Lots, approval is not required for birdhouses and bird feeders, subject to the following limitations. The birdhouse or bird feeder must be installed in a rear or side yard, and the size is limited to one foot by two feet. No more than one of each of a birdhouse or bird feeder may be installed on any Traditional SF Lot. Birdhouses or bird feeders may be mounted on a pole, provided the pole shall not exceed five feet in height.

#### 3.12 Clothes Lines and Hangers

Temporary drying structures will be permitted so long as such structures are used solely in a rear or side yard of a Traditional SF Lot or are immediately removed from sight after each use. Retractable clotheslines with permanent fixtures require approval.

#### 3.13 Decks

Due to the size of the Cityscape Lots and the Duplex Lots, new or expanded decks not constructed as part of the original construction of the home on the Lot are not permitted.

For Traditional SF Lots, approval is required. The deck must be harmonious (in configuration, detail, material and color) with the architecture of the house on the Traditional SF Lot. Modifications or additions to Declarant or Builder installed decks must incorporate the same materials, colors and detailing as the existing deck. TREX or similar engineered composite wood type products are the preferred material for construction. Plastic, PVC or similar materials are prohibited.

The deck should be located so as not to create an unreasonable level of noise for adjacent property Owners.

Upper-level decks shall be attached directly to the house. Only ground level decks may be approved as freestanding decks. Decks shall not extend beyond the Lot boundaries into any common area. Depending on the Lot location and orientation, decks should not project beyond the side walls of the house. The side walls of the house are defined as the major (structural) side walls and do not include bay windows, chimney enclosures, porches or other such projections. In certain situations, stairs and some portions of the deck may extend up to 4' beyond the side walls.

A solid trim board shall be provided on any open side of the deck to conceal the joists and cut ends of the decking. Underdeck screening should be compatible with the architecture of the house and deck. Any lattice must be properly framed and recessed.

Railings and other features such as privacy screens for attached housing must match the deck design.

### 3.14 Dog Houses

Due to the size of the Cityscape and Duplex Lots, dog houses are not permitted on such Lots.

For Traditional SF Lots, approval is required. Dog houses are restricted to ten square feet and must be located in a rear or side yard. Dog houses must be installed at ground level, and must not be visible above the fence. Dog houses must also match the colors and materials of the exterior of the home on the Traditional SF Lot. Limit of one dog house per Traditional SF Lot.

#### 3.15 Dog Runs

Due to the size of the Cityscape Lots and Duplex Lots, dog runs are not permitted on such Lots.

For Traditional SF Lots, approval is required. Dog runs must be located in a rear or side yard, abutting the home. Dog runs will be limited to 200 square feet, unless a variance is granted by the ARC. Dog run fences shall meet the specifications set forth in Exhibit A. Covers (ex: tarps, sheets, blankets, etc.) on the dog runs are not allowed.

#### 3.16 Doors

Approval is not required for an already existing main entrance door to a home if the material matches or is similar to existing doors on the home and if the color is generally accepted as a complementary color to that of existing doors on the home. Complementary colors would be the body, trim or accent colors of the home or white (for storm/screen doors).

**A.** Storm Doors. Approval is not required for storm doors as long as the door is complementary with the color scheme of the home. Owners wishing to utilize a different color must first obtain approval.

**B.** Security Doors and Windows. All security or security-type doors and windows must be approved prior to installation.

#### 3.17 Fences

#### 3.17.2 Cityscape Lots and Duplex Lots

Due to the size of the Cityscape Lots and the Duplex Lots and the location and configuration of the homes on such Lots, fences are not permitted.

#### 3.17.3 Traditional SF Lots

All front, rear or side yard fences along property lines or within the boundaries of a Traditional SF Lot require approval of the ARC. All fencing shall comply with the fence specifications in **Exhibit A**.

# 3.17.4 Prior Approved Fencing

To the extent that fencing has been previously approved by the ARC, such fencing will be required to be compliant with this section and Exhibit A at such time as the fence is replaced, or whenever any repair is required or made to more than twenty five (25) percent of the existing fencing material.

#### 3.18 Fire Pits

Due to the size of the Cityscape Lots and the Duplex Lots, fire pits are not permitted on such Lots.

For Traditional SF Lots, fire pits will only be permitted in a rear yard. Approval is required for all permanent or built-in structures. Approval is not required for portable units.

#### 3.19 Flags/Flagpoles

Approval is required for any freestanding flagpole. Approval is not required for flagpoles mounted to the front of the residence provided that the height of the flagpole does exceed the height of the roofline of the residence. Flag size cannot exceed five (5) feet in length and three (3) feet in width. Flags may not be illuminated without the prior approval of the ARC. Any request for lighting must detail the type and location of the lighting, and any such lighting shall be placed so as not to disturb Owners or occupants of neighboring Lots.

#### 3.20 Gardens – Flower or Vegetable

Flower and/or vegetable gardens are not permitted on Duplex Lots. A limited number of potted plants or flowers may be placed on the porches and/or patios of the home on Duplex Lots during the applicable growing season as long as the same are maintained in a clean and sightly manner, and are removed at the end of the applicable growing season, and as long as no hoses are run from the ground floor to any second floor or rooftop patio to water the same.

Flower and/or vegetable gardens are permitted on Traditional SF Lots and Cityscape Lots, subject to approval by the ARC. Flower and/or vegetable gardens cannot exceed 100 total square feet (combined). All flower and vegetable gardens must be weeded, cared for, and maintained.

#### 3.21 Gazebos

Due to the size of the Cityscape Lots and the Duplex Lots, gazebos are not permitted on such Lots.

For Traditional SF Lots, approval is required. A gazebo must be an integral part of a rear or side yard landscape plan and must be similar in material and design to the residence on the Traditional SF Lot. The color must be generally accepted as a complementary color to the exterior of the residence.

#### 3.22 Greenhouses

Due to the size of the Cityscape Lots and the Duplex Lots, greenhouses are not permitted on such Lots.

For Traditional SF Lots, approval is required. Approval will be based upon but not limited to general aesthetics, quality and permanence of materials used. Greenhouses may only be located in a rear or side yard.

#### 3.23 Hot Tubs and Jacuzzis

Due to the size of the Cityscape Lots and the Duplex Lots, outdoor hot tubs, spas and Jacuzzis are not permitted on such Lots.

For Traditional SF Lots, approval is required. Outdoor hot tubs and Jacuzzis must be an integral part of the deck or patio area and of the rear or side yard landscaping, and be installed in such a way that it is not immediately visible to adjacent property Owners and that it does not create an unreasonable level of noise for adjacent property Owners. In some instances, additional plant material around the hot tub may be required for screening. Non-vegetative screening materials should match or complement the house or deck structure. Prefabricated hot tub enclosures will be evaluated on a case-by-case basis, and may require additional plant screening.

#### 3.24 Landscaping

The installation or modification of any landscaping requires approval.

The plot plan of the residence and yard must be provided at a measurable scale. All organic materials (plants, shrubs, trees, etc.), building materials (stone, wood, edging, etc.), must be clearly labeled in detail.

Significant structural elements related to landscaping, such as retaining walls, paved areas, steps, etc., must be submitted for review and approval. Changes in grade or drainage pattern

must not adversely affect adjoining properties and shall comply with drainage change requirements of the Covenants.

Plant materials should be appropriate in character, habitat, species, size (both installed and mature), number and arrangement for their purpose and surroundings. The use of drought-tolerant plantings and other water conservation methods of landscaping is encouraged. Up to 80% of the landscaped area of a Lot may consist of drought-tolerant plantings.

Owners are responsible for compliance with all, laws or regulations of the City of Arvada regarding tree installation and approved tree species. Certain tree species, such as Russian Olive, may not be permitted by the City of Arvada or the State of Colorado.

Mulch material shall be selected recognizing that high winds may be present. Mulches that "knit" together and hold to the ground should be used. Owners are responsible for removal of any mulch material that blows into other Owners' property or the common areas of the District.

Stone used as accent elements, ground cover or paving material should be chosen so that its color, size and installation complement the architecture of the house, the natural environment and associated plan materials. Monolithic paving of yards or covering yards with decorative stones as a primary design element is prohibited.

# 3.25 Lights and Lighting

Approval is not required for replacing existing lighting, including coach lights, with the same or similar lighting style and color as originally installed.

Approval is required to modify or add exterior lighting.

Approval is required to install spotlights (including motion detected spotlights), floodlights or ballasted fixtures (sodium, mercury, multi-vapor, fluorescent, metal halide, etc.).

- **A.** Considerations will include, but may not be limited to, the visibility, style and location of the fixture.
- **B.** Exterior lighting for security and/or other uses must be directed at the ground and the home, whereby the light cone stays within the Lot boundaries and the light source does not cause glare to other Lots (bullet type light fixtures are recommended).
- C. Ground lighting along walks must be maintained in a working and sightly manner. Low-voltage or solar powered ground lighting fixtures which are typically affixed by stakes or similar posts are to be maintained in good aesthetic repair, be functional, not be a tripping or other physical hazard along pedestrian pathways, and remain generally vertical in their presentation.
- **D.** The addition of a front yard light post will be allowed with approval and pursuant to the following:

- (1) Exterior lights must be conservative in design and be as small in size as is reasonably practical.
- (2) Exterior lighting should be directed toward the ground and be of low voltage to minimize glare onto neighboring properties and the street.
- (3) Soft, outdoor pedestrian-oriented lighting should be used with dark colored lighting fixtures so as to be less obtrusive.
- (4) The light post should match or complement the architecture of the home in design, size, color, and finish along with any existing light fixtures.
- (5) Light posts shall be located at an appropriate distance from the right-ofway and property line to minimize glare onto neighboring properties and the street and should be integrated into the natural or architectural features of the site.
- (6) Light or lamp posts shall not be erected higher than 6' feet from ground level, unless approved by the ARC.
- (7) All lighting should not be intrusive to neighboring properties and must meet all County requirements.

Holiday lighting and decorations do not require approval. It is required that they not be installed more than 30 days prior to the holiday. They shall be removed within 30 days following the holiday.

# 3.26 Ornaments/Art - Landscape/Yard

Due to the size of the Cityscape Lots and the Duplex Lots, yard ornaments or yard art are not permitted on such Lots.

For Traditional SF Lots, approval is not required for yard ornaments or art installed in a rear or side yard and which are of a height three feet or less.

# 3.27 Painting

#### 3.27.1 General Guidelines

ARC approval is required, even if the color and/or color combinations are identical to the original color established on the home

- **A.** The ARR submitted must include color samples, with a general description of the colors of the next four houses on either side of your home (or photos showing the colors of the next four houses on either side of your home).
- **B.** The ARC will not approve submittals without a description or photos of neighbors' paint colors.

- **C.** Outlining the garage door panels in a contrasting color or in a checker board design is not permitted.
- **D.** Most homes have multiple tone paint schemes (e.g., body color, trim color and accent color for shutters and doors). New colors submitted should preserve this multiple tone scheme.
- **E.** Color selections should be submitted to the ARC in the form of manufacturer's paint chips. Please indicate which color chips are for trim, body and accent (doors and shutters) color.
- F. In general, after approval, only those areas that are painted may be repainted and only those areas that are stained may be re-stained; unpainted and unstained areas (such as brick or stone) shall remain unpainted and unstained.

# 3.27.2 Duplex Lots

Because the homes within each building on Duplex Lots are attached via party walls (each building containing such attached homes shall be referred to herein as a "**Duplex Building**"), and the colors used on each individual home within a Duplex Building were designed to coordinate and complement one another, careful consideration must be given to maintaining the overall appearance of any particular Duplex Building in the event any or all of the individual homes in a Duplex Building are to be painted.

All Owners of the individual homes within a Duplex Building are encouraged to coordinate the repainting of the exterior of the homes within that Duplex Building at the same time, even if painting in the same colors as originally used, to maintain uniformity of colors, finish, condition, etc.

In the event any one, but not all, of the Owners of individual homes in a Duplex Building submits a painting request to the ARC, the request must be for the same colors as existing on that home, or if the homes within that Duplex Building are or have each been painted in different colors, the color must be complementary to the colors existing on the other homes within that Duplex Building.

#### 3.28 Patios

Due to the size of the Cityscape Lots and the Duplex Lots, new or expanded patios and/or patio covers not constructed as part of the original construction of the home are not permitted. Installation of railings on side patios on any Duplex Lot requires approval, and any such railing must comply with the specifications in **Exhibit B**.

Approval for any new or expanded patio on any Traditional SF Lot constructed or expanded after the initial construction of any patio by the builder of the home on the Traditional SF Lot is required, subject to the following. Open patios must be an integral part of the landscape plan and must be located so as not to create an unreasonable level of noise for

adjacent property Owners. In some instances, additional plant material around the patio may be required for screening or integration into the landscape design. The patio and materials must be similar or generally accepted as a complementary color and design to the residence. Patios may not be more than 25% percent of the entire rear and side yard of the Lot unless otherwise approved by the ARC.

For Traditional SF Lots, approval of patio covers is required. Patio covers must be constructed of material consistent with the home and be similar or generally recognized as complementary in color to the colors on the house. Freestanding patio covers may be permitted as well as extensions of the roof.

#### **3.29 Pipes**

Approval is required for all exterior pipes, conduits and equipment. Adequate screening may also be required.

# 3.30 Play Structures and Sports Equipment

Due to the size of the Cityscape Lots and the Duplex Lots, play structures and sports equipment are not permitted on such Lots.

For Traditional SF Lots, approval is required. Consideration will be given to adjacent properties (a minimum five foot setback from the property line, is required for trampolines, swing sets, fort structures, etc.) so as not to create an undue disturbance. In some instances, additional plant material around the equipment may be required for screening. Wood structures must be constructed of pressure treated or other weather resistant materials. All play equipment must be maintained in a good and sightly manner. The use of multi-colored cloth/canvas tarps will not be approved. Height of any play structure or sports equipment may not exceed 12 feet.

#### 3.31 Playhouses

Due to the size of the Cityscape Lots and the Duplex Lots, playhouses are not permitted on such Lots.

For Traditional SF Lots, approval is not required if a structure is less than 24 square feet and less than 6 feet high, from highest point to the ground.

Approval is required for structures on Traditional SF Lots greater than 24 square feet and/or greater than 6 feet high, from the highest point to the ground.

#### 3.32 Ponds and Water Features

Due to the size of the Cityscape Lots and the Duplex Lots, ponds and water features on such Lots are not permitted.

For Traditional SF Lots, approval is required. Considerations by the ARC will include, but not be limited to, the following criteria:

- **A.** Must be integrated into landscape scheme.
- **B.** Setback shall be a minimum of five feet from all property lines.
- **C.** Must not affect existing drainage on the lot or off the property.
- **D.** Must be maintained at all times.

The maximum height of all fountain/pool elements and their spray is not allowed to be higher than four feet from the ground plane.

#### 3.33 Pools

Due to the size of the Lots, permanent swimming pools, whether above ground or in-ground, are not permitted. However, one wading pool, if less than 18 inches high and 8 feet in diameter, per Lot, is permitted on a temporary basis without prior approval, but must be stored out of sight when not in use.

#### 3.34 Radon Mitigation Systems

Approval is required. All exterior piping must be painted a color similar or generally accepted as complementary to the exterior of the home at the time of installation. Exterior radon fan housing is not required to be painted. All equipment shall be installed so as to minimize its visibility.

# 3.35 Roofing Materials

Approval is required for all roofing materials other than repair using roofing materials that are substantially identical to the roofing materials being repaired. All homes should be roofed with the same or greater quality and type of roofing material as originally used by the Declarant or a Builder.

In the event the shingles on any one, but not all, of the individual homes in a Duplex Building are to be replaced, the replacement shingles must be of the same color as exists on the other homes in that Duplex Building in order to maintain a consistent and uniform appearance of the roof. If the shingles on all of the homes in a Duplex Building are to be replaced at one time, all Owners of those homes must agree on the color of the shingles to be used for all of the homes within that Duplex Building, subject to approval by the ARC.

# 3.36 Rooftop Equipment

Approval is required. Rooftop equipment, such as vents, fans, etc. must be painted a color similar or generally accepted as complementary to the roofing material of the home. All rooftop equipment shall be installed so as to minimize its visibility.

For Cityscape Lots, only patio furniture, grills and other furnishings typical for use on a ground-level patio are permitted on a roof-top terrace, as long as the same are not higher than the height of the wall surrounding the roof-top terrace. No umbrellas, pergolas or other

structures or improvements that are higher than the height of the wall surrounding the roof-top terrace are permitted.

#### 3.37 Seasonal Decorations

Approval is not required if installed on a Lot within 30 days of the holiday or event/celebration, and provided that the decorations are removed within 30 days of the holiday or event/celebration.

# 3.38 Security Devices.

Approval is not required. Security devices, including cameras and alarms, must be selected, located and installed so as to be an integral part of the home and not distract from the home's architecture and appearance. Cameras and housing sirens, speaker boxes, conduits and related exterior elements should be unobtrusive and inconspicuous. Such devices should be located where not readily visible and should be a color that blends with or matches the surface to which it is attached. Any lighting associated with the Security system does need prior approval and shall comply with Section 3.25, Lights and Lighting

#### **3.39 Siding**

Approval is required. Vinyl siding will not be allowed.

Because the type or types of siding used on each individual home within a Duplex Building were designed to coordinate and complement one another, careful consideration must be given to maintaining the overall appearance of any particular Duplex Building in the event the siding on any or all of the individual homes in a Duplex Building is to be replaced.

In the event an Owner of an individual home in a Duplex Building submits a siding request to the ARC, the request must be for the same or substantially the same type or types of siding as existing on that home, or if the siding is to be changed to a different type, the requested type of siding must be complementary to the type or types of siding existing on the other homes within that Duplex Building.

#### **3.40 Signs**

Except as provided herein, signs no more than 36" by 48" in size each may be displayed on a Lot without approval. Signs may not be illuminated without the prior approval of the ARC. Any request for lighting must detail the type and location of the lighting, and any such lighting shall be placed so as not to disturb owners or occupants of neighboring lots.

Commercial Signs may be displayed on a Lot in accordance with the following. Commercial Signs are defined as signs that carry a message making or intended to make a profit, or advertising for the same purpose. The following Commercial Signs may be displayed:

**A.** One for sale or for rent sign per lot may be placed on a Lot during the marketing period of that Lot. Such sign must be removed upon sale or rental of the Lot.

**B.** If work is actively being done on a Lot by a contractor engaged by the Owner of the Lot, one Commercial Sign of the contractor doing such work may be displayed on that Lot during for the lesser of the time work is being performed or 60 days.

# 3.41 Solar Energy Devices

Approval is required in order to review aesthetic conditions. Photovoltaic (PV) Solar panels must lay flat on the roof, meet all applicable safety, building codes and electrical requirements, including solar panels for thermal systems (solar water heaters). The ARC is allowed to request changes as long as they don't significantly increase the cost or decrease the efficiency of the proposed device and panels. Please also see Colorado Law C.R.S. 38-30-168, which governs the review and the Owner's installation of such devices.

#### 3.42 Statues or Fountains

Due to the size of the Cityscape Lots and the Duplex Lots, statutes and/or fountains are not permitted on such Lots.

For Traditional SF Lots, approval is not required for statues or fountains installed in a rear or side yard and which are not greater than four feet in height from the highest point, including any pedestal.

#### 3.43 Windows

Approval is required. Considerations will include, but may not be limited to, size, color, existing and proposed window style and style of home.

Approval is required for any visible window tinting. Highly reflective and/or dark tinting is considered too commercial for residential applications and is not permitted.

Approval is required for security bars and may not be approved on second story windows and other windows visible to the street.

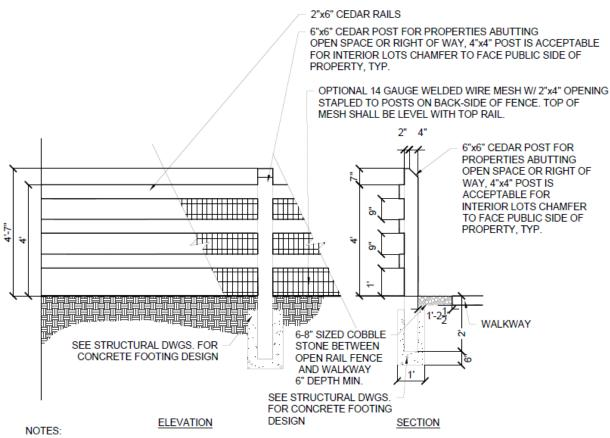
#### 3.44 Trash Bin Screens

Installation of trash bin screens on the sides of Cityscape Lots and Duplex Lots requires approval, and any such trash bin screen must comply with the specifications in **Exhibit C**. All trash bin screens must be constructed of cedar (pine and other soft woods will not be approved).

Remainder of page intentionally left blank

#### **EXHIBIT A**

# **Fence Specifications**



- 1. CEDAR POST TO FACE PUBLIC SIDE OF PROPERTY WHEN BORDERING OPEN SPACE OR STREET.
- 2. CONTACT FENCE CONTRACTOR OR STRUCTURAL ENGINEER FOR FOOTING DESIGN
- 3. ALL PERIMETER FENCING SHALL BE STAINED BEHR TRANSPARENT WATERPROOFING WOOD FINISH PART #401 CEDAR NATURALTONE OR APPROVED EQUAL.
- THIS FENCE TYPE IS ALLOWABLE, BUT NOT REQUIRED, ON ALL LOTS EXCEPT FOR SINGLE FAMILY ALLEY ACCESS HOMES.

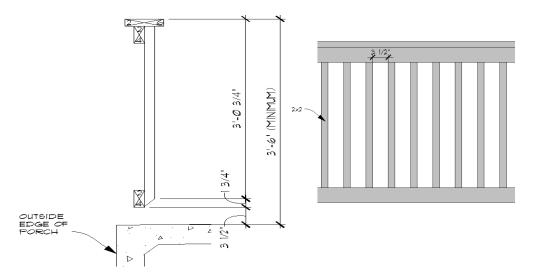


# 4' HIGH THREE-RAIL FENCE


SCALE: NOT TO SCALE


# **EXHIBIT B**

# Patio Railing Specifications Wood or Metal











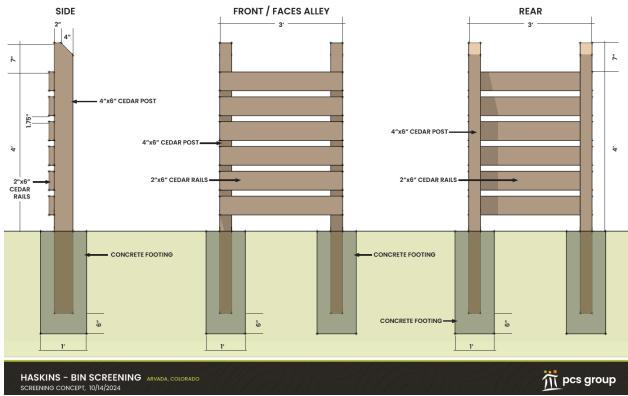
Wood shall be painted to match the base exterior color of the home.

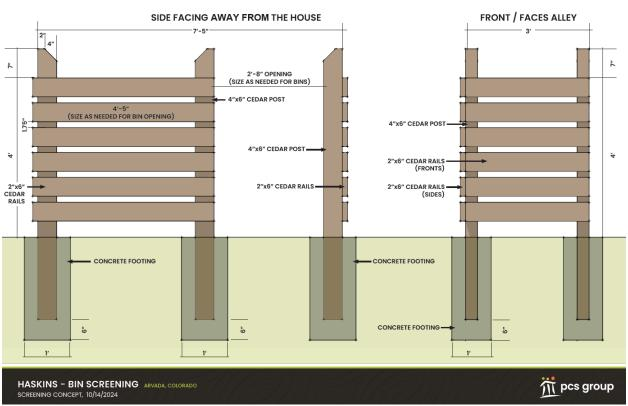
Metal shall be black and match the design of the railing installed on the front of the home.

# **EXHIBIT C**

# TRASH BIN SCREEN GUIDELINES AND REQUIREMENTS

- 1. Trash bin screens shall be installed in a manner such that receptacles are screened from the view of other portions of the community.
- 2. All trash bin screens shall be stained with BEHR transparent waterproofing wood finish part #401 cedar naturaltone or approved equal.
- 3. Trash bin screens on Duplex units shall be installed behind roof gutter downspouts and have a maximum setback of 2 feet from the front of the garage.
- 4. Only one trash bin screen shall be installed in the space between two Cityscape units.
- 5. Trash bin screens shall be installed so as not to obstruct access to the gas or manually-read electric meters by the utility companies.
- 6. Trash bin screens shall not be installed in landscaped areas.









HASKINS - BIN SCREENING ARVADA, COLORADO SCREENING CONCEPT, 10/14/2024 pcs group



m pcs group

A-1

HASKINS - BIN SCREENING ARVADA, COLORADO SCREENING CONCEPT, 12/15/2024